



SLEEK ADVANCE

60 - 80 cm Duct-out / Re-circulating

Stainless steel, black soft touch effect





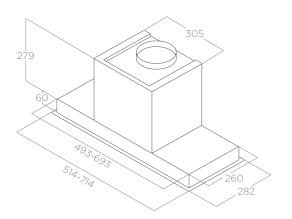












Speeds Booster airflow Noise level min-max	3 + boost 690 m ³ /h 51 - 67 dBA		
Total absorption	277 W		
Aluminium grease filter	Included		
	ACCESS	ORIES	
Regenerable charcoal filter		CFC0140096	
Air diffuser grid kit 150mm		KIT0162617	
Telescopic chimney kit h18,	5+h18,5m	KIT0141458	
	MODE	ELS	
SLEEK ADVANCE 60 Stainless steel		PRF0180299	
SLEEK ADVANCE 60 Black		PRF0183971	
SLEEK ADVANCE 80 Stainless steel		PRF0182867	
SLEEK ADVANCE 80 Black		PRF0189331	



Type STRIP LED 1x7W Intensity 477 LUX 3000-3500-4000 K Temperature

SPECIFICATION

Controls Electronic push button



SLEEK 2.0

60 - 80 cm Duct-out / Re-circulating Stainless steel, stainless steel + white glass









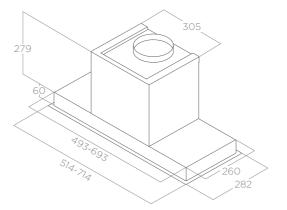












LIGHTING

Strip LED 1x7 W Type Intensity 365 LUX Temperature 3500 K

SPECIFICATION

Controls Electronic push button Speeds 3 + boost 700 m³/h Booster airflow 51 - 67 dBA Noise level min-max Total absorption 277 W Aluminium grease filter Included

ACCESSORIES

Regenerable charcoal filter CFC0140096 Air diffuser grid kit 150mm KIT0162617 Telescopic chimney kit h18,5+h18,5m KIT0141458

MODELS

PRF0092333A SLEEK 2.0 60 Stainless steel SLEEK 2.0 60 Stainless steel + white glass PRF0097676A SLEEK 2.0 80 Stainless steel PRF0095073A PRF0097708A SLEEK 2.0 80 Stainless steel + white glass

The hood is equipped with the Airmatic feature, which thanks to a smart sensor allows it to power on automatically. This guarantees clean air inside the home at any moment of the day and greater protection of the kitchen cabinets and furniture.

BUILT-IN 4 | elica









LANE

60 - 80 cm
Duct-out / Re-circulating
Stainless steel, black soft touch effect, white







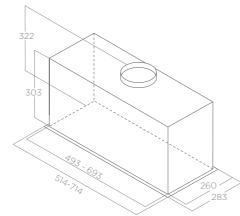














The product is equipped with a patented mounting system. Through the use of two clips found on the sides of the hood body and with only two bottom screws, it can be installed into the cabinet in less than one minute.

1	IC	ΗТ	IN	C

Type Intensity STRIP LED 1x7W 365 LUX 3500 K Temperature

SPECIFICATION

Electronic push button 3 + boost 650 m³/h Booster airflow Noise level min-max 49 - 65 dBA Total absorption 257 W Aluminium grease filter Included

ACCESSORIES

Charcoal filter Regenerable charcoal filter Air diffuser grid kit 150mm	CFC0140343 CFC0162221 KIT0162617	
	MODELS	
LANE 60 Stainless steel	PRF0157333	
LANE 60 Black	PRF0165830	
LANE 60 White	PRF0157357	
LANE 80 Stainless steel	PRE0157377	

PRF0157377 PRF0165834 LANE 80 Stainless stee LANE 80 Black LANE 80 White PRF0157394

Controls







BOXIN DRY

60 - 90 - 120 cm Duct-out / Re-circulating Stainless steel



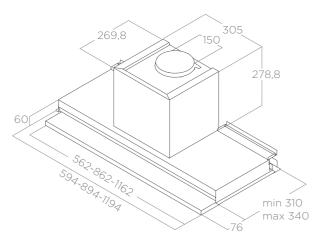












The product was designed to reduce the contact of cooking vapor with the hood surfaces, thus preventing the formation of condensation through a mechanical

system, avoiding bothersome dripping onto the hob.

REGENERATABLE FILTER	

Controls Speeds	
Booster airflow	
Noise level min-max	
Total absorption	
Stainless steel grease filters	

Type

Intensity

Temperature

	ACCESSORIES		
Charcoal filter		CFC0140343	
Regenerable charcoal filter		CFC0162221	
Air diffuser grid kit 150mm		KIT0162617	
Chimney kit H12		KIT0091876	
Chimney kit H18,5+18,5		KIT0141458	
	MODELS		
DOVIN DRY OO		DDE0101074	

LIGHTING

SPECIFICATION

Electronic push button

3500 K

3 + boost

700 m³/h

255 W

Included

52 - 67 dBA

LED 2x2.1W - LED 3x2.1W (120cm)

181 LUX - 211 LUX (120cm)

BOXIN DRY 60 PRF0181274 **BOXIN DRY 90** PRF0181068 BOXIN DRY 120 PRF0181338



BOXIN ADVANCE

60 - 90 - 120 cm Duct-out / Re-circulating Stainless steel





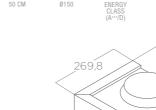


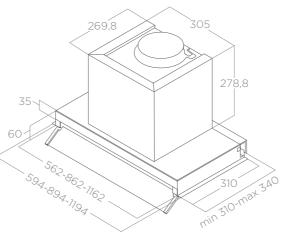












The hood is equipped with the Airmatic feature that thanks to a smart sensor, allows it to automatically power on. This guarantees clean air inside the home at all times of the day, as well as increased protection of cabinets and kitchen

LIGHTING STRIP LED 1X7W Type 421 LUX Intensity Temperature 3000 - 3500 - 4000 K

Controls Electronic push button Speeds 3 + boost Booster airflow 730 m³/h Noise level min-max 50 - 64 dBA Total absorption 257 W Stainless steel grease filters Included

BOXIN ADVANCE 120

ACCESSORIES Charcoal filter CFC0140343 Regenerable charcoal filter CFC0162221 Air diffuser grid kit 150mm KIT0162617 Chimney kit H12 KIT0091876 Chimney kit H18,5+18,5 KIT0141458 MODELS BOXIN ADVANCE 60 PRF0180599 **BOXIN ADVANCE 90** PRF0181497

PRF0182703

SPECIFICATION

furnishings.

BUILT-IN 10 **? elica**



BOXIN HE

60 - 90 - 120 cm Duct-out / Re-circulating Stainless steel + white glass





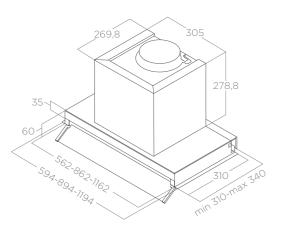












	LIGHTING	
Туре	LED 2x2,5 W	
Intensity	381 LUX	
Temperature	3500 K	
	SPECIFICATION	
Controls	Mechanical rotative	
Speeds	3	
Max airflow	610 m ³ /h	
Noise level min-max	49 - 70 dBA	
Total absorption	255 W	
Aluminium grease filter	Included	
	ACCESSORIES	
Charcoal filter		CFC0140343
Regenerable charcoal filter		CFC0162221
Air diffuser grid kit 150mm		KIT0162617
Chimney kit H12		KIT0091876
Chimney kit H18,5+18,5		KIT0141458
	MODELS	
BOXIN HE 60		PRF0097795A
BOXIN HE 90		PRF0097796A
BOXIN HE 120		PRF0097797A







BOXIN LUX

60 - 90 - 120 cm Duct-out / Re-circulating Stainless steel



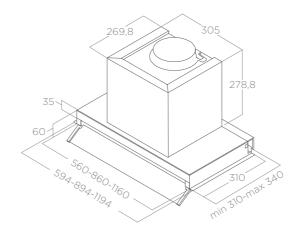












LIGHTING			
Туре	LED 2x2,5 W		
Intensity	381 LUX		
Temperature	3500 K		
SPECIFICATION			
Controls	Mechanical rotative		
Speeds	3		
Max airflow	620 m³/h		
Noise level min-max	50 - 70 dBA		
Total absorption	255 W		
Aluminium grease filter	Included		

AUUE	SSURIES	
Charcoal filter	CFC0140343	
Regenerable charcoal filter	CFC0162221	
Air diffuser grid kit 150mm	KIT0162617	
Chimney kit H12	KIT0091876	
Chimney kit H18,5+18,5	KIT0141458	
MO	DELS	
BOXIN LUX 60 Stainless steel	PRF0114760A	
BOXIN LUX 90 Stainless steel	PRF0114761A	
BOXIN LUX 120 Stainless steel	PRF0114762A	

BUILT-IN 12 **elica ♦ elica** 13 BUILT-IN







FOLD S

60 - 80 cm Duct-out / Re-circulating Stainless steel



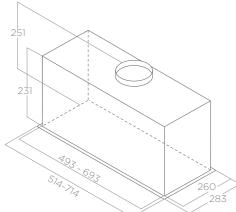












The product is equipped with a patented mounting system. Through the use of two clips found on the sides of the hood body and with only two bottom screws, it can be installed into the cabinet in less than one minute.

LIGHTING

Type STRIP LED 1X7W Intensity 477 LUX Temperature 3500 K

SPECIFICATION

Controls Electronic push button Speeds 3 + boostBooster airflow 710 m³/h Noise level min-max 53 - 66 dBA Total absorption 257 W Stainless steel grease filters Included

ACCESSORIES

PRF0181962

Charcoal filter CFC0140343 CFC0162221 Regenerable charcoal filter Air diffuser grid kit 150mm KIT0162617

MODELS

FOLD S 80 PRF0181963

FOLD S 60







FOLD

60 - 80 cm Duct-out / Re-circulating Grey, black



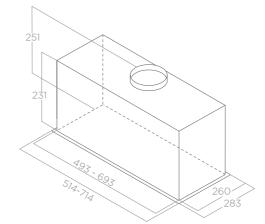












LIGHTING Type LED 2X2.1W Intensity 221 LUX Temperature 3500 K

SPECIFICATION

Controls Soft light push button Speeds Booster airflow 600 m³/h 46 - 65 dBA Noise level min-max Total absorption 180 W Aluminium grease filter Included

ACCESSORIES

Charcoal filter CFC0140343 CFC0162221 Regenerable charcoal filter Air diffuser grid kit 150mm KIT0162617

MODELS

FOLD 60 Grey PRF0180808 FOLD 60 Black PRF0181960 FOLD 80 Grey PRF0180820 FOLD 80 Black PRF0181961

The product is equipped with a patented mounting system. Through the use of two clips found on the sides of the hood body and with only two bottom screws, it can be installed into the cabinet in less than one minute.

BUILT-IN 14 **? elica**





ERA HE

60 - 80 cm Duct-out / Re-circulating Stainless steel

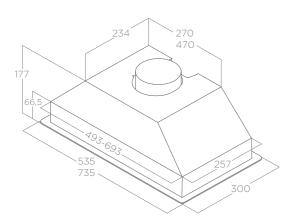












	LIGHTING
Туре	LED 2x3 W
Intensity	73 LUX
Temperature	2700 K
	SPECIFICATION
Controls	Mechanical rotative
Speeds	3
Max airflow	428 m³/h
Noise level min-max	57 - 68 dBA
Total absorption	121 W
Stainless steel grease filters	Included
	ACCESSORIES
Charcoal filter	CFC0141571
	MODELS
ERA HE 60	PRF0142886
ERA HE 80	PRF0142744









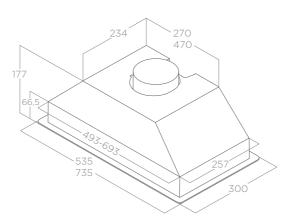
ERA LUX

60 - 80 cm Duct-out / Re-circulating Stainless steel, white, black









	LIGHTING
Туре	LED 2x3 W
Intensity	73 LUX
Temperature	2700 K
	SPECIFICATION
Controls	Mechanical push button
Speeds	3
Max airflow	368 m³/h
Noise level min-max	62 - 67 dBA
Total absorption	146 W
Aluminium grease filter	Included
	ACCESSORIES
Charcoal filter	CFC0141571
	MODELS
ERA LUX 60 Stainless steel	PRF0142723
ERA LUX 60 White	PRF0142716
ERA LUX 60 Black	PRF0166822
ERA LUX 80 Stainless steel	PRF0142741
ERA LUX 80 White	PRF0142728
ERA LUX 80 Black	PRF0166823

BUILT-IN 16 **2 elica**





ERA STD

60 - 80 cm Duct-out / Re-circulating Grey

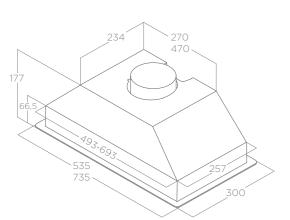












	LIGHTING	
Туре	LED 2x3 W	
Intensity	78 LUX	
Temperature	2700 K	
	SPECIFICATION	
Controls	Mechanical slider	
Speeds	3	
Max airflow	224 m³/h	
Noise level min-max	45 - 54 dBA	
Total absorption	81 W	
Aluminium grease filter	Included	
	ACCESSORIES	
Charcoal filter	CFC0141571	
	MODELS	
ERA STD 60	PRF0142633	
ERA STD 80	PRF0142701	



60 - 90 - 120 cm Duct-out Stainless steel





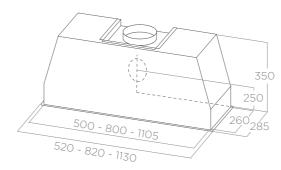












LIGHTING	i	
STRIP LED 2x3W		
60cm	90cm	120cm
121 LUX	97 LUX	73 LUX
4200 K	4200 K	4200 K
SPECIFICAT	ON	
Electronic push button		
3 + boost		
60cm	90cm	120cm
650 m ³ /h	750 m ³ /h	780 m ³ /h
51 - 73 dBA	50 - 69 dBA	52 - 69 dBA
281 W	281 W	281 W
Included	Included	Included
ACCESSOR	ES	
	PRF0006209	A
	PRF0179706	
MODELS		
	PRF0183203	
PRF0183213		
PRF0183209		
PRF0183218		
PRF0183210		
	PRF0183219	
	STRIP LED 2x3W 60cm 121 LUX 4200 K SPECIFICATI Electronic push bu 3 + boost 60cm 650 m³/h 51 - 73 dBA 281 W Included ACCESSORI	60cm 90cm 121 LUX 97 LUX 4200 K 4200 K SPECIFICATION Electronic push button 3 + boost 60cm 90cm 650 m³/h 750 m³/h 51 - 73 dBA 50 - 69 dBA 281 W 281 W Included Included ACCESSORIES PRF0183203 PRF0183203 PRF0183213 PRF0183218 PRF0183218 PRF0183210

BUILT-IN 18 | elica **⊘elica** 19 BUILT-IN





ELITE 35

ELICA DESIGN CENTER

60 - 90 cm Duct-out / Re-circulating Silver + stainless steel



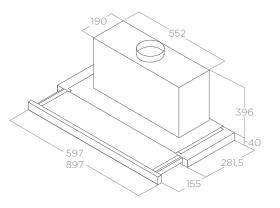












The front part of the product is easily removable and may be replaced with one of the same size, customizable in the same finish used on the kitchen cabinets.

Type LED 2x3 W Intensity 49 LUX Temperature 2700 K SPECIFICATION

Controls Electronic push button
Speeds 3 + boost
Booster airflow 640 m³/h
Noise level min-max 46 - 63 dBA
Total absorption 206 W
Aluminium grease filter Included

ACCESSORIES

Charcoal filter CFC0140075

Air diffuser grid kit 150mm KIT0162617

 MODELS

 ELITE 35 60
 PRF0139077

 ELITE 35 90
 PRF0139069



ELITE 14 LED 90





ELITE 14

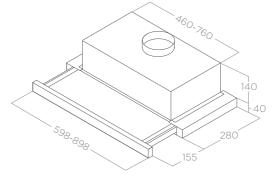
ELICA DESIGN CENTER

60 - 90 cm Duct-out / Re-circulating Silver + stainless steel









	LIGHTING
Туре	LED 2x3 W
Intensity	73 LUX
Temperature	2700 K
	SPECIFICATION
Controls	Mechanical push button
Speeds	3
Max airflow	304 m³/h
Noise level min-max	46 - 62 dBA
Total absorption	121 W
Aluminium grease filter	Included
	ACCESSORIES
Charcoal filter	CFC0141571
	MODELS
ELITE 14 LED 60	PRF0037989B

PRF0037992B

BUILT-IN 20 **Plica** 21 BUILT-IN







SKLOCK-S

60 - 90 cm Duct-out / Re-circulating Silver





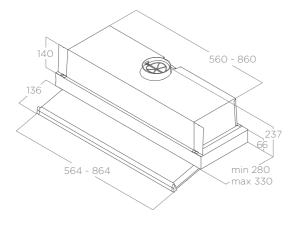












Its extremely simple and essential design allows it to completely disappear into the cabinet. The hood is equipped with a front visor that protects the cabinet door during cooking, conveying vapor through the extraction zone.

LIGHTING

LED 2X2.5W Type Intensity 141 LUX Temperature 3500 K

SPECIFICATION

Controls Mechanical slider Speeds Max airflow 425 m³/h 57 - 69 dBA Noise level min-max Total absorption 120 W Aluminium grease filter Included

ACCESSORIES

Charcoal filter CFC0141571 MODELS SKLOCK-S 60 PRF0181902 SKLOCK-S 90 PRF0181903

LEVER

60 - 90 - 120 cm Duct-out / Re-circulating Stainless steel + glass

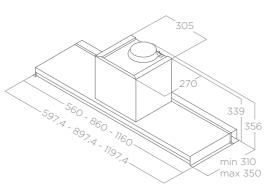














A very simple and essential design characterizes this appliance, which is completely hidden in the cabinet. It is equipped with a frontal visor that protects the door during cooking, conveying vapours through the extraction area.

LIGHTING

Type LED 2x2,5W 145 LUX Intensity 3500 K Temperature

SPECIFICATION

Controls Mechanical push button Speeds Max airflow 603 m³/h Noise level min-max 46 - 67 dBA Total absorption 255 W Aluminium grease filter Included

ACCESSORIES

Charcoal filter CFC0140343 Regenerable charcoal filter CFC0162221 KIT0162617 Air diffuser grid kit 150mm Chimney kit H12 Stainless steel KIT0091876 Telescopic chimney kit h18,5+h18,5 Stainless steel KIT0141458

MODELS

LEVER 60 PRF0160153 LEVER 90 PRF0160152 LEVER 120 PRF0163362

BUILT-IN 22 **elica ⊘ elica** 23 BUILT-IN





KREA

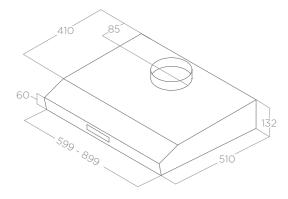
60 - 90 cm Duct-out / Re-circulating Stainless steel











LIGHTING

	STD	LUX
Туре	LED 1x3 W	LED 2x3 W
Intensity	48 LUX	97 LUX
Temperature	2700 K	2700 K

SPECIFICATION

Controls Speeds	Mechanical slider 3	
	STD	LUX
Max airflow	265 m³/h	336 m³/h
Noise level min-max	50 - 64 dBA	52 - 73 dBA
Total absorption	98 W	166 W
Aluminium grease filter	Included	Included
Charcoal filter	Included	Included

ACCESSORIES

Charcoal filter	CFC0140064	
	MODELS	
KREA STD 60 Stainless steel	55311065B	
KREA LUX 90 Stainless steel	55311129A	